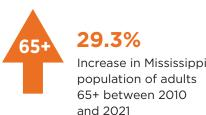
2023 Mississippi Healthy Aging Data Report

Older Adult Health in Every County

125 indicators for 82 counties

The older population is increasing, while the Mississippi state population is declining



15.9%

Of Mississippi over 65+ In some counties older adults make up nearly 25% of the population

report less than

a high school

education

Aging Population Density

• 1 Dot = 100 People Age 65+

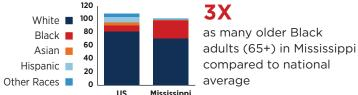
State Total: 474.270



Social Determinants of Health

Race Matters

Accumulated inequities cause health disparities that age-friendly communities can help mitigate



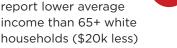
compared to national average US Mississippi

Older Black adults (65+) in Mississippi are more likely to...



report higher rates of Alzheimer's disease and related dementias

income than 65+ white households (\$20k less)



Place Matters

Compared to urban counties. rural counties...



Are older Population 65+ (vs. 15.5%)

Are poorer 15.4%

Population 65+ with income below the poverty line in last year (vs. 11.3%)

Have less access to care 6.5X

Fewer primary care physicians and hospitals (20 vs 120)

of counties are rural 📕 Rural 🗌 Urban

80%

U.S. Department of Agriculture's Economic Research Service Rural-Urban continuum codes (RUCA)

Together We Can Create Change



- Download vour Community Profile at healthyms.com
- Educate yourself and others about the older people who live in your city or town.
- Compare vour community to state averages.



- Start a conversation.
- Bring together older people and community organizations to discuss how to address opportunities and challenges.
- Connect with the MSDH Age-Friendly Public Health System to learn from others who care about aging.



- Identify what's working.
- Use the data to prioritize needs.
- Collaborate with diverse partners and funders.
- Join the age-friendly movement.







