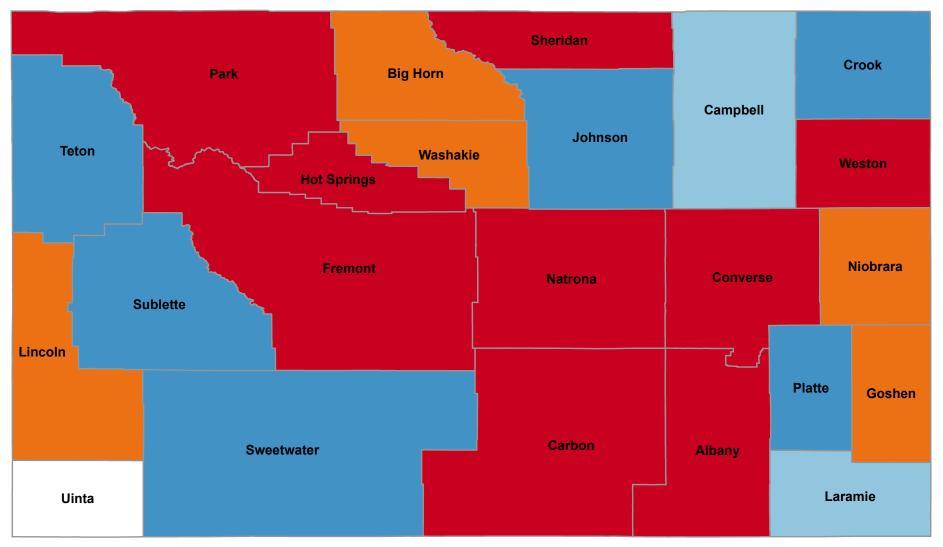

# Map 29 Percentage of Persons Age 65+ Years who Have Received One Dose of the COVID-19 Vaccine



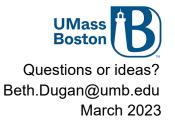
#### State Average: 94.9%



Source: CDC, 2023



College of Agriculture, Life Sciences and Natural Resources



# % 65+ Had One Dose of COVID-19 Vaccine

## Alphabetical Order of County

### Ranked High to Low

Albany	78.70%	Crook
Big Horn	89.30%	Johnso
Campbell	94.90%	Platte
Carbon	75.60%	Sublett
Converse	78.30%	Sweetw
Crook	95.00%	Teton
Fremont	82.00%	Campb
Goshen	87.60%	Larami
Hot Springs	83.50%	Lincoln
Johnson	95.00%	Big Ho
Laramie	93.30%	Goshe
Lincoln	90.20%	Washa
Natrona	68.90%	Niobra
Niobrara	85.50%	Hot Sp
Park	78.80%	Fremo
Platte	95.00%	Park
Sheridan	69.10%	Albany
Sublette	95.00%	Conver
Sweetwater	95.00%	Westor
Teton	95.00%	Carbor
Uinta	N/A	Sherida
Washakie	86.80%	Natron
Weston	77.70%	Uinta



College of Agriculture, Life Sciences and Natural Resources

Crook	95.00%
Johnson	95.00%
Platte	95.00%
Sublette	95.00%
Sweetwater	95.00%
Teton	95.00%
Campbell	94.90%
Laramie	93.30%
Lincoln	90.20%
Big Horn	89.30%
Goshen	87.60%
Washakie	86.80%
Niobrara	85.50%
Hot Springs	83.50%
Fremont	82.00%
Park	78.80%
Albany	78.70%
Converse	78.30%
Weston	77.70%
Carbon	75.60%
Sheridan	69.10%
Natrona	68.90%
Uinta	N/A

### Questions? Beth.Dugan@umb.edu

