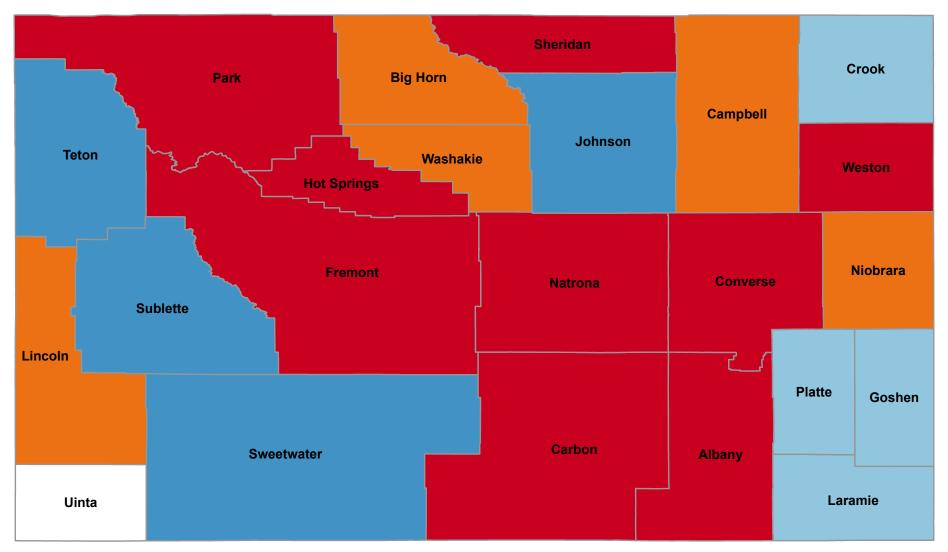
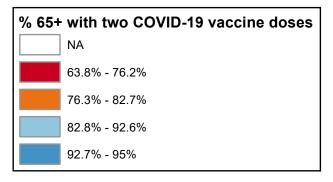
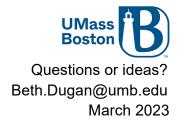
Map 30 Percentage of Persons Age 65+ Years who Have Received Two Doses of the COVID-19 Vaccine



State Average: 93.5% Source: CDC, 2023







% 65+ Had Two Doses of COVID-19 Vaccine

Alphabetical Order of County		Ranked High to Low	
Albany	72.80%	Sublette	95.00%
Big Horn	77.40%	Sweetwater	95.00%
Campbell	78.70%	Teton	95.00%
Carbon	69.80%	Johnson	92.70%
Converse	69.80%	Platte	92.60%
Crook	84.90%	Crook	84.90%
Fremont	75.70%	Goshen	83.60%
Goshen	83.60%	Laramie	82.80%
Hot Springs	76.20%	Washakie	82.70%
Johnson	92.70%	Lincoln	82.60%
Laramie	82.80%	Campbell	78.70%
Lincoln	82.60%	Niobrara	78.50%
Natrona	63.80%	Big Horn	77.40%
Niobrara	78.50%	Hot Springs	76.20%
Park	74.40%	Fremont	75.70%
Platte	92.60%	Park	74.40%
Sheridan	61.30%	Weston	73.40%
Sublette	95.00%	Albany	72.80%
Sweetwater	95.00%	Carbon	69.80%
Teton	95.00%	Converse	69.80%
Uinta	N/A	Natrona	63.80%
Washakie	82.70%	Sheridan	61.30%
Weston	73.40%	Uinta	N/A





Questions? Beth.Dugan@umb.edu