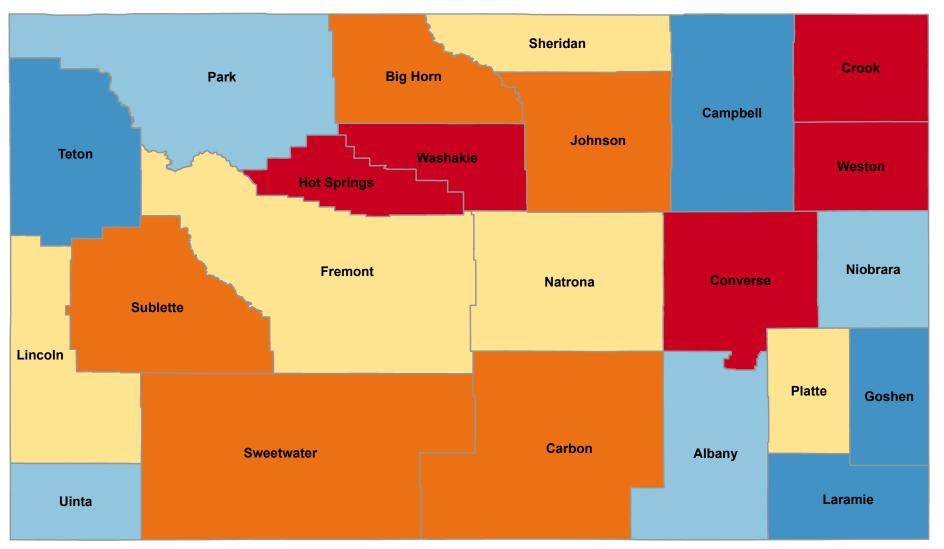
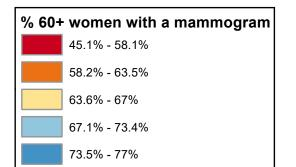
### Map 44

## Percentage of Women Age 60+ Years with a Mammogram within Last 2 Years



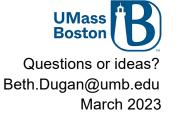
#### State Average: 67.6%



Source: BRFSS, 2011-2020



College of Agriculture, Life Sciences and Natural Resources



# % 60+ Women with a Mammogram within Last 2 Years

### Alphabetical Order of County

### Ranked High to Low

76.98%

76.61%

76.08%

74.02%

73.41%

70.01%

68.13%

67.50%

66.99%

66.61%

65.02%

64.87%

64.01%

63.50%

62.12%

61.69%

60.22%

59.19%

58.07%

56.93%

55.25%

52.20%

45.08%

Albany	68.13%	Goshen
Big Horn	61.69%	Laramie
Campbell	74.02%	Teton
Carbon	60.22%	Campbell
Converse	55.25%	Park
Crook	52.20%	Uinta
Fremont	64.01%	Albany
Goshen	76.98%	Niobrara
Hot Springs	58.07%	Lincoln
Johnson	59.19%	Sheridan
Laramie	76.61%	Platte
Lincoln	66.99%	Natrona
Natrona	64.87%	Fremont
Niobrara	67.50%	Sweetwater
Park	73.41%	Sublette
Platte	65.02%	Big Horn
Sheridan	66.61%	Carbon
Sublette	62.12%	Johnson
Sweetwater	63.50%	Hot Springs
Teton	76.08%	Washakie
Uinta	70.01%	Converse
Washakie	56.93%	Crook
Weston	45.08%	Weston



College of Agriculture, Life Sciences and Natural Resources Questions? Beth.Dugan@umb.edu

