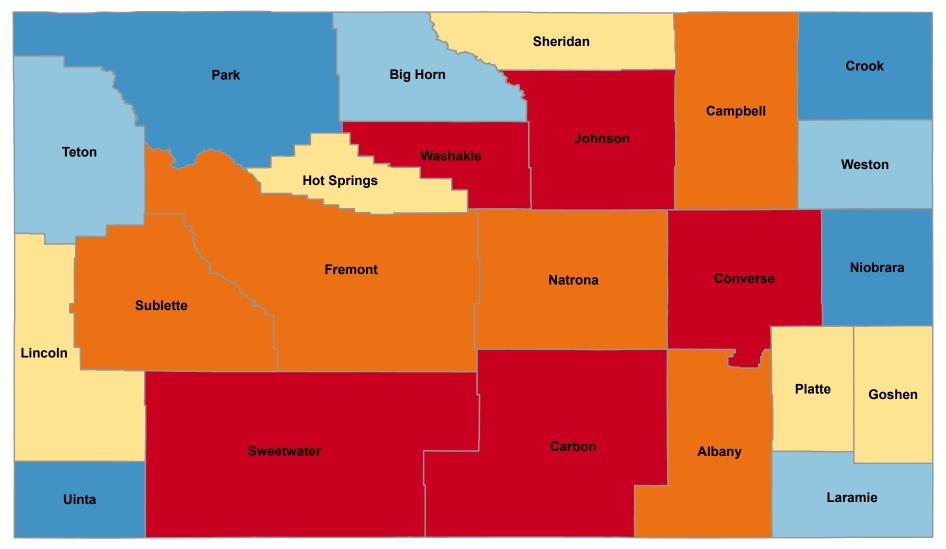
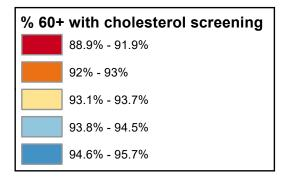
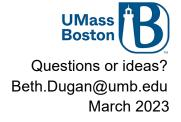
Percentage of Persons Age 60+ Years with Cholesterol Screening



State Average: 93.0% Source: BRFSS, 2011-2020







% 60+ with Cholesterol Screening

Alphabetical Order of County		Ranked High to Low	
Albany	92.57%	Niobrara	95.74%
Big Horn	94.48%	Crook	95.53%
Campbell	92.11%	Uinta	95.34%
Carbon	91.39%	Park	94.53%
Converse	89.72%	Big Horn	94.48%
Crook	95.53%	Laramie	94.40%
Fremont	92.92%	Teton	94.07%
Goshen	93.36%	Weston	93.73%
Hot Springs	93.25%	Platte	93.65%
Johnson	91.87%	Sheridan	93.65%
Laramie	94.40%	Goshen	93.36%
Lincoln	93.10%	Hot Springs	93.25%
Natrona	92.32%	Lincoln	93.10%
Niobrara	95.74%	Sublette	93.01%
Park	94.53%	Fremont	92.92%
Platte	93.65%	Albany	92.57%
Sheridan	93.65%	Natrona	92.32%
Sublette	93.01%	Campbell	92.11%
Sweetwater	90.78%	Johnson	91.87%
Teton	94.07%	Carbon	91.39%
Uinta	95.34%	Sweetwater	90.78%
Washakie	88.86%	Converse	89.72%
Weston	93.73%	Washakie	88.86%



UMass Boston

Questions? Beth.Dugan@umb.edu