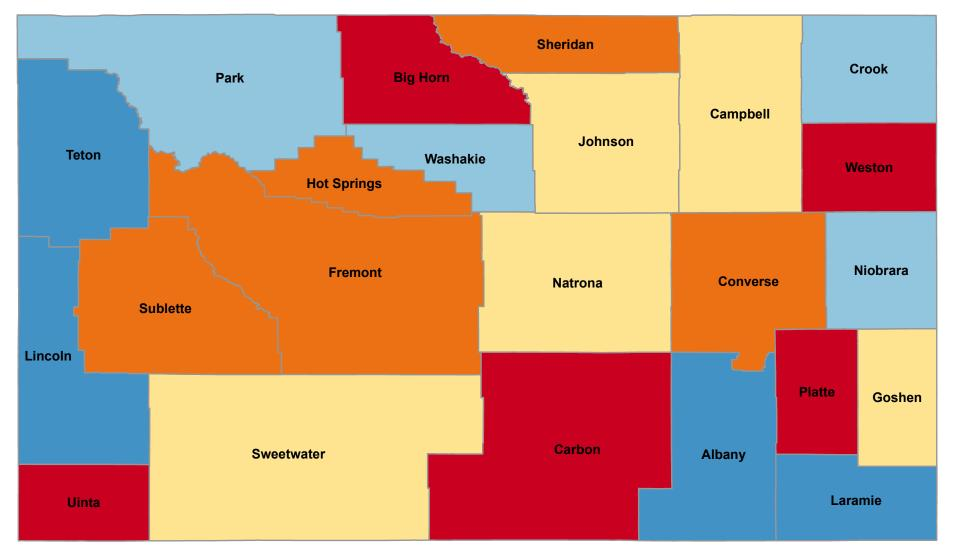
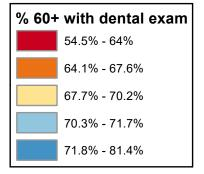
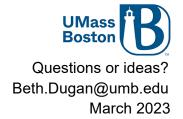
## Percentage of Persons Age 60+ Years with Annual Dental Exam



State Average: 69.4% Source: BRFSS, 2011-2020







## % 60+ with Annual Dental Exam

Alphabetical Order of County		Ranked High to Low	
Albany	80.53%	Teton	81.44%
Big Horn	56.59%	Albany	80.53%
Campbell	69.75%	Lincoln	75.60%
Carbon	54.53%	Laramie	74.02%
Converse	67.56%	Crook	71.70%
Crook	71.70%	Washakie	71.54%
Fremont	64.35%	Niobrara	71.27%
Goshen	68.06%	Park	70.68%
Hot Springs	67.20%	Sweetwater	70.20%
Johnson	69.38%	Campbell	69.75%
Laramie	74.02%	Johnson	69.38%
Lincoln	75.60%	Natrona	68.81%
Natrona	68.81%	Goshen	68.06%
Niobrara	71.27%	Converse	67.56%
Park	70.68%	Hot Springs	67.20%
Platte	64.04%	Sheridan	66.49%
Sheridan	66.49%	Sublette	65.83%
Sublette	65.83%	Fremont	64.35%
Sweetwater	70.20%	Platte	64.04%
Teton	81.44%	Uinta	64.03%
Uinta	64.03%	Weston	61.72%
Washakie	71.54%	Big Horn	56.59%
Weston	61.72%	Carbon	54.53%





Questions? Beth.Dugan@umb.edu