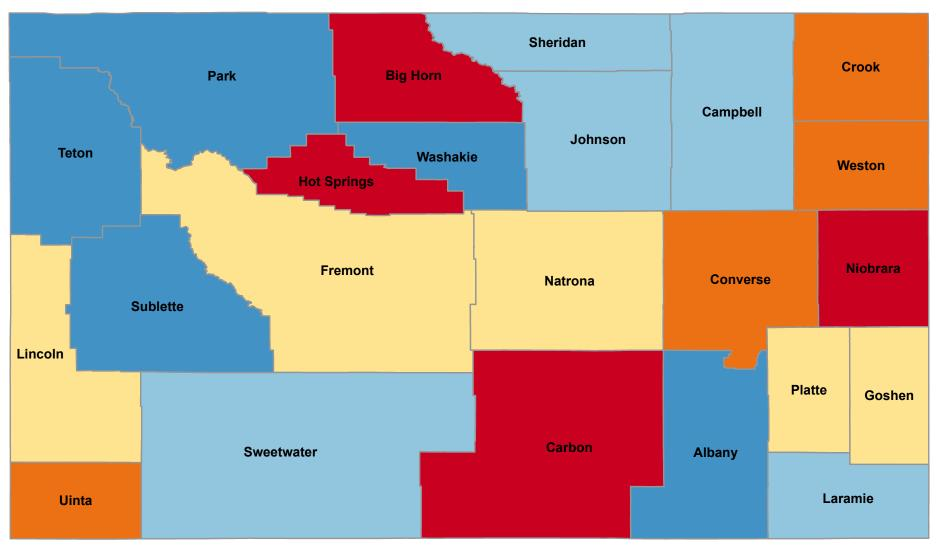
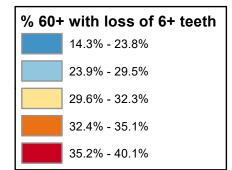
Map 67

Percentage of Persons Age 60+ Years with Loss of 6+ Teeth



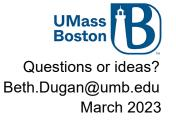
State Average: 28.7%



Source: BRFSS, 2011-2020



College of Agriculture, Life Sciences and Natural Resources



% 60+ with Loss of 6 or More Teeth

Alphabetical Order of County

<u>Ranked High to Low</u>

Albany	20.96%	Hot Springs	40.05%
Big Horn	35.17%	Carbon	39.32%
Campbell	29.54%	Niobrara	35.23%
Carbon	39.32%	Big Horn	35.17%
Converse	35.11%	Converse	35.11%
Crook	34.07%	Uinta	34.71%
Fremont	29.73%	Crook	34.07%
Goshen	32.05%	Weston	33.78%
Hot Springs	40.05%	Platte	32.34%
Johnson	29.53%	Goshen	32.05%
Laramie	25.49%	Natrona	31.29%
Lincoln	29.97%	Lincoln	29.97%
Natrona	31.29%	Fremont	29.73%
Niobrara	35.23%	Campbell	29.54%
Park	23.76%	Johnson	29.53%
Platte	32.34%	Sweetwater	28.74%
Sheridan	27.85%	Sheridan	27.85%
Sublette	23.01%	Laramie	25.49%
Sweetwater	28.74%	Park	23.76%
Teton	14.29%	Sublette	23.01%
Uinta	34.71%	Washakie	22.94%
Washakie	22.94%	Albany	20.96%
Weston	33.78%	Teton	14.29%



College of Agriculture, Life Sciences and Natural Resources Questions? Beth.Dugan@umb.edu

