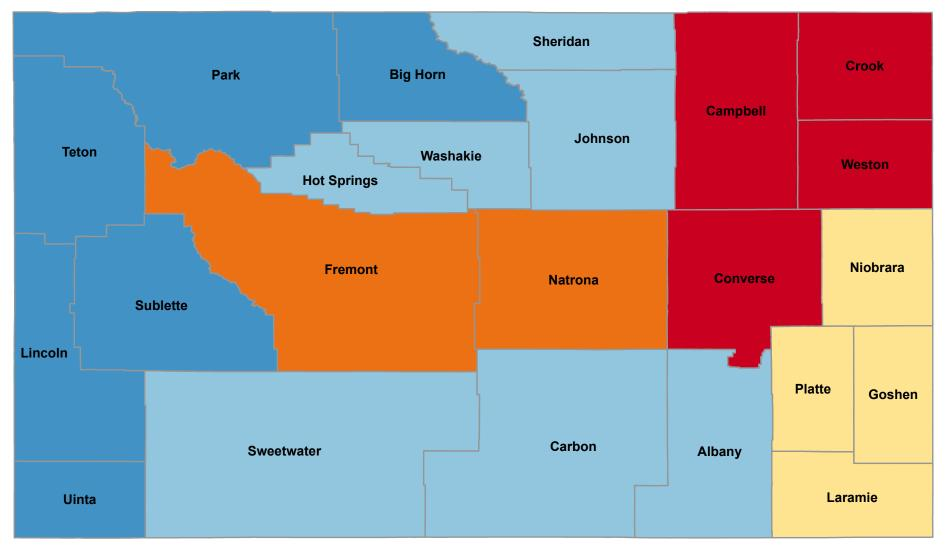
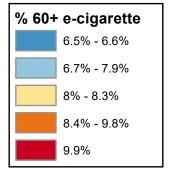
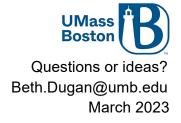
Percentage of Persons Age 60+ Years who Used E-Cigarettes in Last Month



State Average: 8.3% Source: BRFSS, 2011-2020







% 60+ Ever Used E-Cigarettes in Last Month

Alphabetical Order of County		Ranked High to Low	
Albany	7.46%	Campbell	9.92%
Big Horn	6.57%	Converse	9.92%
Campbell	9.92%	Crook	9.92%
Carbon	7.46%	Weston	9.92%
Converse	9.92%	Fremont	9.81%
Crook	9.92%	Natrona	9.81%
Fremont	9.81%	Goshen	8.28%
Goshen	8.28%	Laramie	8.28%
Hot Springs	7.88%	Niobrara	8.28%
Johnson	7.88%	Platte	8.28%
Laramie	8.28%	Hot Springs	7.88%
Lincoln	6.53%	Johnson	7.88%
Natrona	9.81%	Sheridan	7.88%
Niobrara	8.28%	Washakie	7.88%
Park	6.57%	Albany	7.46%
Platte	8.28%	Carbon	7.46%
Sheridan	7.88%	Sweetwater	7.46%
Sublette	6.53%	Big Horn	6.57%
Sweetwater	7.46%	Park	6.57%
Teton	6.57%	Teton	6.57%
Uinta	6.53%	Lincoln	6.53%
Washakie	7.88%	Sublette	6.53%
Weston	9.92%	Uinta	6.53%





Questions? Beth.Dugan@umb.edu