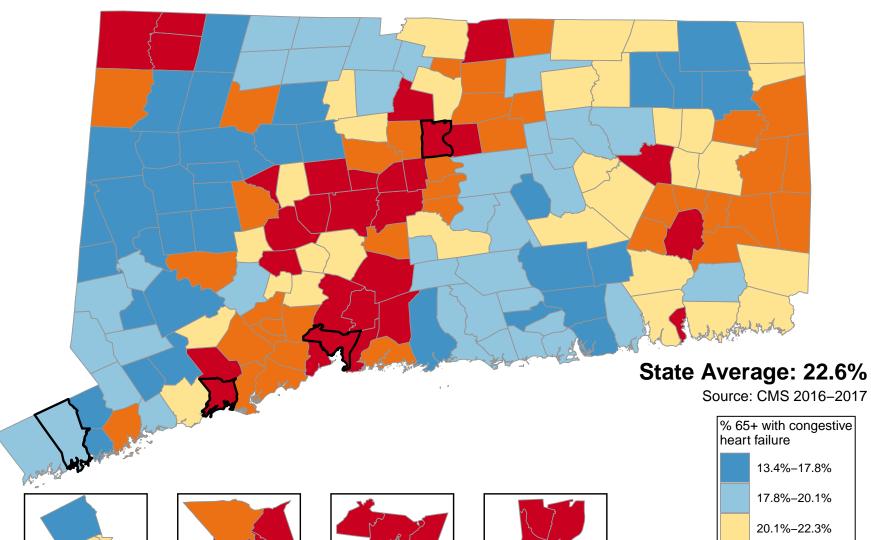
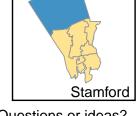
Percentage of Medicare Beneficiaries Age 65+ Years with Congestive Heart Failure



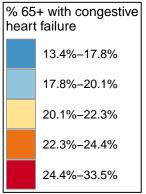


Questions or ideas? Beth.Dugan@umb.edu 12/2020



Bridgeport









% 65+ with Congestive Heart Failure

22.52%

Litchfield

Derby

16.07%

Plymouth

21.30%

Wallingford

25.68%

	•								
Andover	18.31%	Durham	19.20%	Lyme	16.37%	Pomfret	16.74%	Warren	15.80%
Ansonia	24.32%	East Granby	20.00%	Madison	19.26%	Portland	19.10%	Washington	14.50%
Ashford	15.95%	East Haddam	16.60%	Manchester	23.08%	Preston	22.51%	Waterbury	28.59%
Avon	20.60%	East Hampton	18.11%	Mansfield	19.74%	Prospect	21.96%	Waterford	20.22%
Barkhamsted	17.84%	East Hartford	26.17%	Marlborough	15.93%	Putnam	21.99%	Watertown	23.46%
Beacon Falls	22.08%	East Haven	29.29%	Meriden	24.01%	Redding	18.63%	West Hartford	23.47%
Berlin	24.81%	East Lyme	18.76%	Middlebury	21.25%	Ridgefield	19.08%	West Haven	26.97%
Bethany	21.87%	East Windsor	23.37%	Middlefield	18.54%	Rocky Hill	23.85%	Westbrook	18.39%
Bethel	16.33%	Eastford	15.95%	Middletown	22.18%	Roxbury	13.88%	Weston	15.78%
Bethlehem	15.81%	Easton	17.24%	Milford	23.76%	Salem	15.13%	Westport	19.01%
Bloomfield	25.43%	Ellington	20.05%	Monroe	21.66%	Salisbury	24.77%	Wethersfield	22.80%
Bolton	18.31%	Enfield	26.48%	Montville	22.14%	Scotland	21.29%	Willington	22.29%
Bozrah	22.30%	Essex	17.84%	Morris	15.81%	Seymour	23.97%	Wilton	19.07%
Branford	24.10%	Fairfield	21.85%	Naugatuck	26.33%	Sharon	22.75%	Winchester	18.06%
Bridgeport	27.41%	Farmington	23.25%	New Britain	31.47%	Shelton	22.55%	Windham	26.87%
Bridgewater	13.88%	Franklin	22.30%	New Canaan	15.82%	Sherman	13.69%	Windsor	22.06%
Bristol	24.72%	Glastonbury	20.14%	New Fairfield	15.97%	Simsbury	19.88%	Windsor Locks	23.42%
Brookfield	17.98%	Goshen	16.36%	New Hartford	16.83%	Somers	22.64%	Wolcott	27.37%
Brooklyn	23.76%	Granby	18.29%	New Haven	28.08%	South Windsor	23.92%	Woodbridge	22.76%
Burlington	14.98%	Greenwich	19.55%	New London	27.38%	Southbury	22.50%	Woodbury	16.76%
Canaan	29.08%	Griswold	23.29%	New Milford	16.34%	Southington	25.60%	Woodstock	16.74%
Canterbury	20.38%	Groton	22.03%	Newington	24.97%	Sprague	22.30%	Neighborhoods	
Canton	20.50%	Guilford	17.12%	Newtown	16.66%	Stafford	22.29%	Bridgeport Area1	23.83%
Chaplin	21.29%	Haddam	18.86%	Norfolk	16.36%	Stamford	19.83%	Bridgeport Area2	30.53%
Cheshire	21.80%	Hamden	27.10%	North Branford	28.41%	Sterling	24.09%	Bridgeport Area3	27.67%
Chester	18.66%	Hampton	21.29%	North Canaan	29.08%	Stonington	21.43%	Hartford Area1	30.61%
Clinton	19.15%	Hartford	31.59%	North Haven	27.10%	Stratford	22.45%	Hartford Area2	33.50%
Colchester	21.85%	Hartland	17.84%	North Stonington	20.40%	Suffield	22.27%	Hartford Area3	30.84%
Colebrook	18.06%	Harwinton	13.53%	Norwalk	22.88%	Thomaston	24.42%	New Haven Area1	25.43%
Columbia	20.48%	Hebron	18.96%	Norwich	28.22%	Thompson	21.95%	New Haven Area2	27.50%
Cornwall	15.80%	Kent	14.75%	Old Lyme	16.37%	Tolland	20.77%	New Haven Area3	30.58%
Coventry	19.13%	Killingly	24.09%	Old Saybrook	20.09%	Torrington	22.54%	Stamford Area1	17.06%
Cromwell	22.42%	Killingworth	18.96%	Orange	23.44%	Trumbull	24.44%	Stamford Area2	20.50%
Danbury	19.37%	Lebanon	21.86%	Oxford	18.23%	Union	22.29%	Stamford Area3	20.29%
Darien	16.39%	Ledyard	19.55%	Plainfield	24.09%	Vernon	23.22%		
Deep River	14.88%	Lisbon	23.29%	Plainville	27.45%	Voluntown	23.29%	TUFTS	U
								Health Diar	





% 65+ with Congestive Heart Failure (Ranked)

Hartford	31.59%	Rocky Hill	23.85%	Groton	22.03%	Portland	19.10%	Bethel	16.33%
New Britain	31.47%	Brooklyn	23.76%	Putnam	21.99%	Ridgefield	19.08%	Litchfield	16.07%
East Haven	29.29%	Milford	23.76%	Prospect	21.96%	Wilton	19.07%	New Fairfield	15.97%
Canaan	29.08%	West Hartford	23.47%	Thompson	21.95%	Westport	19.01%	Ashford	15.95%
North Canaan	29.08%	Watertown	23.46%	Bethany	21.87%	Killingworth	18.96%	Eastford	15.95%
Waterbury	28.59%	Orange	23.44%	Lebanon	21.86%	Hebron	18.96%	Marlborough	15.93%
North Branford	28.41%	Windsor Locks	23.42%	Colchester	21.85%	Haddam	18.86%	New Canaan	15.82%
Norwich	28.22%	East Windsor	23.37%	Fairfield	21.85%	East Lyme	18.76%	Bethlehem	15.81%
New Haven	28.08%	Griswold	23.29%	Cheshire	21.80%	Chester	18.66%	Morris	15.81%
Plainville	27.45%	Lisbon	23.29%	Monroe	21.66%	Redding	18.63%	Cornwall	15.80%
Bridgeport	27.41%	Voluntown	23.29%	Stonington	21.43%	Middlefield	18.54%	Warren	15.80%
New London	27.38%	Farmington	23.25%	Plymouth	21.30%	Westbrook	18.39%	Weston	15.78%
Wolcott	27.37%	Vernon	23.22%	Chaplin	21.29%	Andover	18.31%	Salem	15.13%
Hamden	27.10%	Manchester	23.08%	Hampton	21.29%	Bolton	18.31%	Burlington	14.98%
North Haven	27.10%	Norwalk	22.88%	Scotland	21.29%	Granby	18.29%	Deep River	14.88%
West Haven	26.97%	Wethersfield	22.80%	Middlebury	21.25%	Oxford	18.23%	Kent	14.75%
Windham	26.87%	Woodbridge	22.76%	Tolland	20.77%	East Hampton	18.11%	Washington	14.50%
Enfield	26.48%	Sharon	22.75%	Avon	20.60%	Colebrook	18.06%	Bridgewater	13.88%
Naugatuck	26.33%	Somers	22.64%	Canton	20.50%	Winchester	18.06%	Roxbury	13.88%
East Hartford	26.17%	Shelton	22.55%	Columbia	20.48%	Brookfield	17.98%	Sherman	13.69%
Wallingford	25.68%	Torrington	22.54%	North Stonington	20.40%	Essex	17.84%	Harwinton	13.53%
Southington	25.60%	Derby	22.52%	Canterbury	20.38%	Barkhamsted	17.84%	Neighborhoods	
Bloomfield	25.43%	Preston	22.51%	Waterford	20.22%	Hartland	17.84%	Hartford Area2	33.50%
Newington	24.97%	Southbury	22.50%	Glastonbury	20.14%	Easton	17.24%	Hartford Area3	30.84%
Berlin	24.81%	Stratford	22.45%	Old Saybrook	20.09%	Guilford	17.12%	Hartford Area1	30.61%
Salisbury	24.77%	Cromwell	22.42%	Ellington	20.05%	New Hartford	16.83%	New Haven Area3	30.58%
Bristol	24.72%	Bozrah	22.30%	East Granby	20.00%	Woodbury	16.76%	Bridgeport Area2	30.53%
Trumbull	24.44%	Franklin	22.30%	Simsbury	19.88%	Pomfret	16.74%	Bridgeport Area3	27.67%
Thomaston	24.42%	Sprague	22.30%	Stamford	19.83%	Woodstock	16.74%	New Haven Area2	27.50%
Ansonia	24.32%	Stafford	22.29%	Mansfield	19.74%	Newtown	16.66%	New Haven Area1	25.43%
Branford	24.10%	Union	22.29%	Ledyard	19.55%	East Haddam	16.60%	Bridgeport Area1	23.83%
Killingly	24.09%	Willington	22.29%	Greenwich	19.55%	Darien	16.39%	Stamford Area2	20.50%
Plainfield	24.09%	Suffield	22.27%	Danbury	19.37%	Lyme	16.37%	Stamford Area3	20.29%
Sterling	24.09%	Middletown	22.18%	Madison	19.26%	Old Lyme	16.37%	Stamford Area1	17.06%
Meriden	24.01%	Montville	22.14%	Durham	19.20%	Goshen	16.36%		
Seymour	23.97%	Beacon Falls	22.08%	Clinton	19.15%	Norfolk	16.36%	Questions ? Beth.Dugan@umb.edu	
South Windsor	23.92%	Windsor	22.06%	Coventry	19.13%	New Milford	16.34%	https://healthyagingdatareports.org	