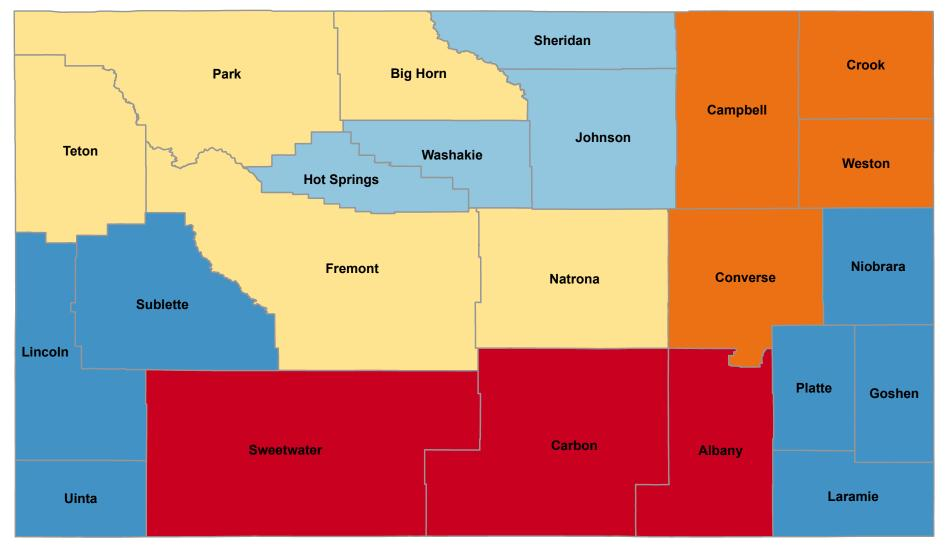
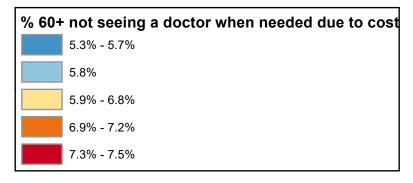
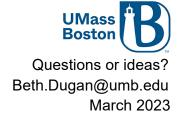
## Percentage of Persons Age 60+ Years who did not see a Doctor when Needed Due to Cost



State Average: 6.4% Source: BRFSS, 2011-2020







## % 60+ Who Did Not See a Doctor When Needed Due to Cost

Alphabetical Order of County		Ranked High to Low	
Albany	7.46%	Albany	7.46%
Big Horn	6.80%	Carbon	7.46%
Campbell	7.20%	Sweetwater	7.46%
Carbon	7.46%	Campbell	7.20%
Converse	7.20%	Converse	7.20%
Crook	7.20%	Crook	7.20%
Fremont	6.39%	Weston	7.20%
Goshen	5.73%	Big Horn	6.80%
Hot Springs	5.78%	Park	6.80%
Johnson	5.78%	Teton	6.80%
Laramie	5.73%	Fremont	6.39%
Lincoln	5.25%	Natrona	6.39%
Natrona	6.39%	Hot Springs	5.78%
Niobrara	5.73%	Johnson	5.78%
Park	6.80%	Sheridan	5.78%
Platte	5.73%	Washakie	5.78%
Sheridan	5.78%	Goshen	5.73%
Sublette	5.25%	Laramie	5.73%
Sweetwater	7.46%	Niobrara	5.73%
Teton	6.80%	Platte	5.73%
Uinta	5.25%	Lincoln	5.25%
Washakie	5.78%	Sublette	5.25%
Weston	7.20%	Uinta	5.25%



College of Agriculture, Life Sciences and Natural Resources Questions? Beth.Dugan@umb.edu

