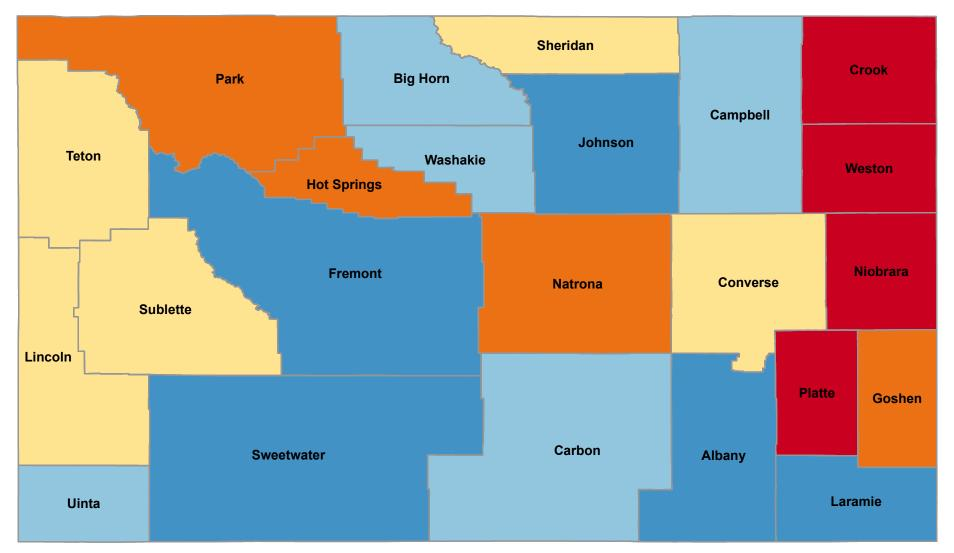
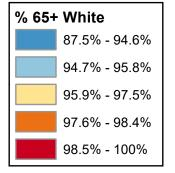
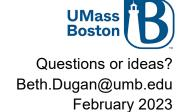
## Percentage of Population Age 65+ Years are White



**State Average: 95.6%** Source: ACS, 2016-2020







## % 65+ Who Are White

| Alphabetical Order of County |        | Ranked High to Low |        |
|------------------------------|--------|--------------------|--------|
| Albany                       | 94.47% | Niobrara           | 100%   |
| Big Horn                     | 95.75% | Weston             | 99.93% |
| Campbell                     | 95.81% | Crook              | 99.60% |
| Carbon                       | 95.70% | Platte             | 99.19% |
| Converse                     | 96.13% | Goshen             | 98.43% |
| Crook                        | 99.60% | Park               | 98.16% |
| Fremont                      | 87.46% | Hot Springs        | 98.15% |
| Goshen                       | 98.43% | Natrona            | 97.73% |
| Hot Springs                  | 98.15% | Teton              | 97.47% |
| Johnson                      | 94.04% | Lincoln            | 97.17% |
| Laramie                      | 94.56% | Sublette           | 96.90% |
| Lincoln                      | 97.17% | Sheridan           | 96.51% |
| Natrona                      | 97.73% | Converse           | 96.13% |
| Niobrara                     | 100%   | Campbell           | 95.81% |
| Park                         | 98.16% | Big Horn           | 95.75% |
| Platte                       | 99.19% | Carbon             | 95.70% |
| Sheridan                     | 96.51% | Washakie           | 94.99% |
| Sublette                     | 96.90% | Uinta              | 94.80% |
| Sweetwater                   | 93.82% | Laramie            | 94.56% |
| Teton                        | 97.47% | Albany             | 94.47% |
| Uinta                        | 94.80% | Johnson            | 94.04% |
| Washakie                     | 94.99% | Sweetwater         | 93.82% |
| Weston                       | 99.93% | Fremont            | 87.46% |





Questions? Beth.Dugan@umb.edu