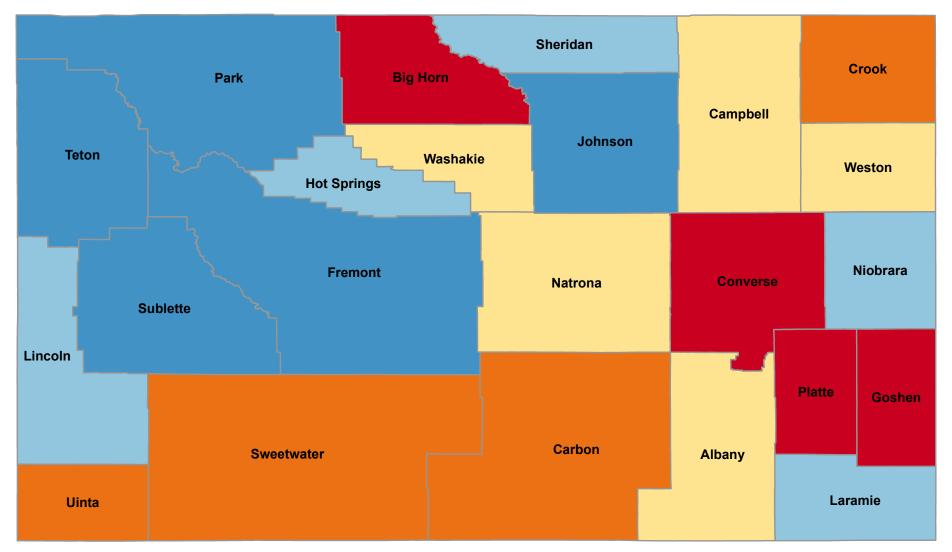
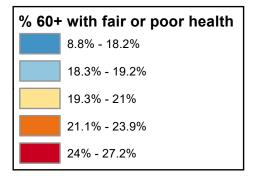
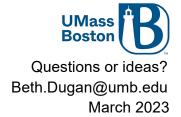
## Percentage of Persons Age 60+ Years with Self-Reported Fair or Poor Health



State Average: 19.5% Source: BRFSS, 2011-2020







## % 60+ with Fair or Poor Health Status

Alphabetical Order of County		Ranked High to Low	
Albany	19.93%	Platte	27.20%
Big Horn	25.46%	Big Horn	25.46%
Campbell	20.27%	Converse	24.54%
Carbon	23.87%	Goshen	23.89%
Converse	24.54%	Carbon	23.87%
Crook	21.67%	Uinta	21.92%
Fremont	16.40%	Crook	21.67%
Goshen	23.89%	Sweetwater	21.47%
Hot Springs	19.24%	Natrona	21.02%
Johnson	16.81%	Washakie	20.60%
Laramie	18.61%	Campbell	20.27%
Lincoln	18.53%	Albany	19.93%
Natrona	21.02%	Weston	19.65%
Niobrara	18.75%	Hot Springs	19.24%
Park	18.17%	Sheridan	18.77%
Platte	27.20%	Niobrara	18.75%
Sheridan	18.77%	Laramie	18.61%
Sublette	17.42%	Lincoln	18.53%
Sweetwater	21.47%	Park	18.17%
Teton	8.84%	Sublette	17.42%
Uinta	21.92%	Johnson	16.81%
Washakie	20.60%	Fremont	16.40%
Weston	19.65%	Teton	8.84%



UMass Boston

Questions? Beth.Dugan@umb.edu