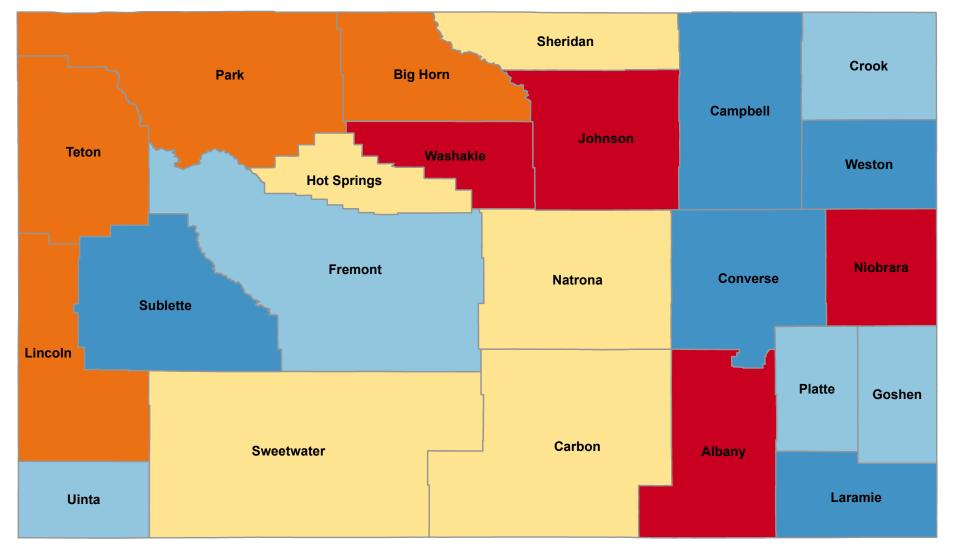
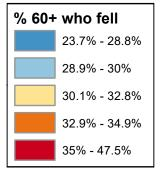
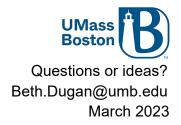
Percentage of Persons Age 60+ Years who Fell within Last 12 Months



State Average: 30.8% Source: BRFSS, 2011-2020







% 60+ Who Fell within Last Year

Alphabetical Order of County	Ranked High to Low
Albany 40.23%	Niobrara 47.47%
Big Horn 33.08%	Albany 40.23%
Campbell 27.13%	Washakie 40.22%
Carbon 32.83%	Johnson 38.40%
Converse 28.81%	Lincoln 34.90%
Crook 29.85%	Park 33.53%
Fremont 29.51%	Big Horn 33.08%
Goshen 30.01%	Teton 32.87%
Hot Springs 31.21%	Carbon 32.83%
Johnson 38.40%	Sweetwater 31.73%
Laramie 28.55%	Hot Springs 31.21%
Lincoln 34.90%	Sheridan 30.63%
Natrona 30.17%	Natrona 30.17%
Niobrara 47.47%	Goshen 30.01%
Park 33.53%	Crook 29.85%
Platte 29.57%	Platte 29.57%
Sheridan 30.63%	Fremont 29.51%
Sublette 28.53%	Uinta 29.31%
Sweetwater 31.73%	Converse 28.81%
Teton 32.87%	Laramie 28.55%
Uinta 29.31%	Sublette 28.53%
Washakie 40.22%	Campbell 27.13%
Weston 23.66%	Weston 23.66%





Questions? Beth.Dugan@umb.edu