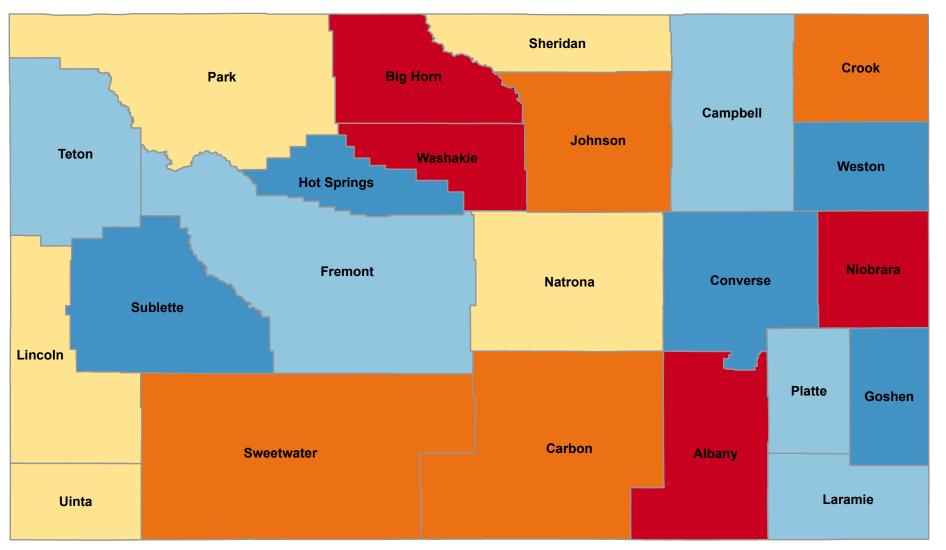
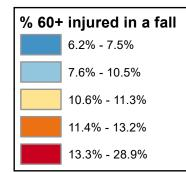
Map 39

Percentage of Persons Age 60+ Years Injured by a Fall within Last Year



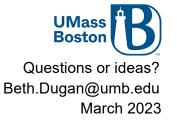
State Average: 10.7%



Source: BRFSS, 2011-2020



College of Agriculture, Life Sciences and Natural Resources



% 60+ Who Were Injured in a Fall within Last Year

Alphabetical Order of County

<u>Ranked High to Low</u>

Alphabetical Order	of County	
Albany	15.67%	N
Big Horn	13.38%	A
Campbell	9.31%	V
Carbon	12.51%	В
Converse	7.45%	J
Crook	12.64%	С
Fremont	9.12%	С
Goshen	6.17%	S
Hot Springs	7.09%	U
Johnson	13.16%	S
Laramie	10.53%	P
Lincoln	10.77%	N
Natrona	11.06%	L
Niobrara	28.90%	L
Park	11.13%	P
Platte	10.06%	С
Sheridan	11.14%	F
Sublette	6.92%	Т
Sweetwater	12.20%	С
Teton	8.26%	V
Uinta	11.34%	н
Washakie	14.25%	s
Weston	7.41%	G

Niobrara	28.90%
Albany	15.67%
Washakie	14.25%
Big Horn	13.38%
Johnson	13.16%
Crook	12.64%
Carbon	12.51%
Sweetwater	12.20%
Uinta	11.34%
Sheridan	11.14%
Park	11.13%
Natrona	11.06%
Lincoln	10.77%
Laramie	10.53%
Platte	10.06%
Campbell	9.31%
Fremont	9.12%
Teton	8.26%
Converse	7.45%
Weston	7.41%
Hot Springs	7.09%
Sublette	6.92%
Goshen	6.17%



College of Agriculture, Life Sciences and Natural Resources

Questions? Beth.Dugan@umb.edu

