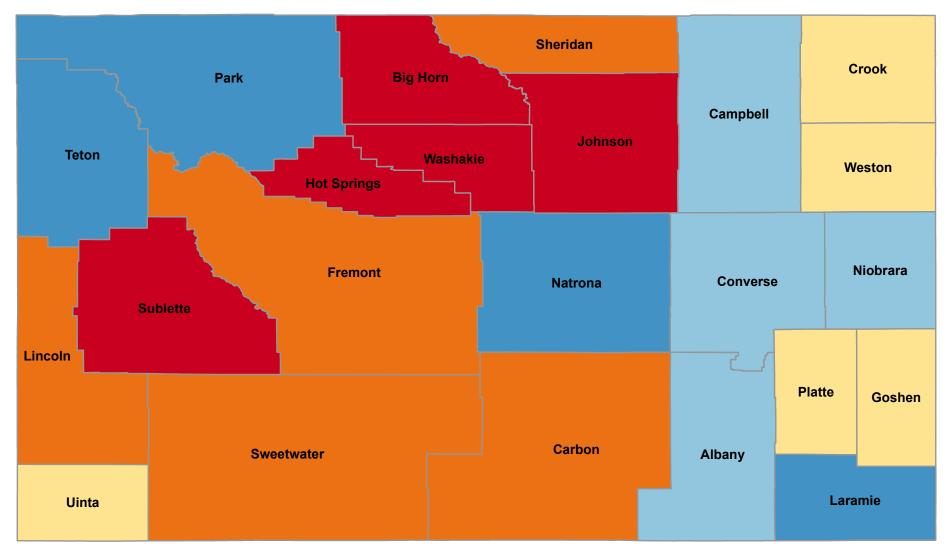
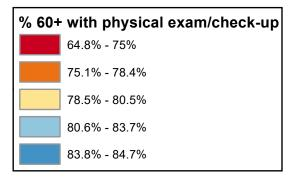
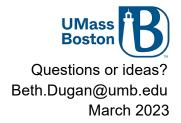
## Percentage of Persons Age 60+ Years with Physical Exam/Check-Up In Past Year



State Average: 80.5% Source: BRFSS, 2011-2020







## % 60+ with Physical Exam/Check-up in Last Year

Alphabetical Order of County		Ranked High to Low	
Albany	82.64%	Laramie	84.73%
Big Horn	73.81%	Park	84.30%
Campbell	83.60%	Natrona	84.04%
Carbon	77.57%	Teton	83.98%
Converse	83.73%	Converse	83.73%
Crook	79.86%	Campbell	83.60%
Fremont	76.00%	Niobrara	82.97%
Goshen	78.94%	Albany	82.64%
Hot Springs	64.84%	Platte	80.51%
Johnson	74.99%	Crook	79.86%
Laramie	84.73%	Uinta	78.98%
Lincoln	76.27%	Weston	78.95%
Natrona	84.04%	Goshen	78.94%
Niobrara	82.97%	Sweetwater	78.36%
Park	84.30%	Carbon	77.57%
Platte	80.51%	Sheridan	77.50%
Sheridan	77.50%	Lincoln	76.27%
Sublette	72.18%	Fremont	76.00%
Sweetwater	78.36%	Johnson	74.99%
Teton	83.98%	Washakie	74.94%
Uinta	78.98%	Big Horn	73.81%
Washakie	74.94%	Sublette	72.18%
Weston	78.95%	Hot Springs	64.84%



College of Agriculture, Life Sciences and Natural Resources Questions? Beth.Dugan@umb.edu

