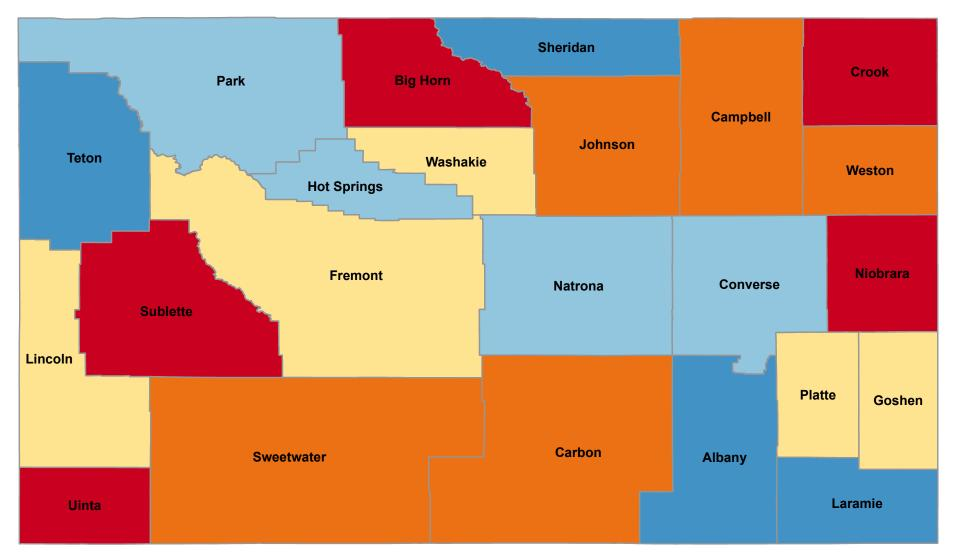
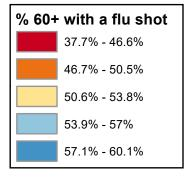
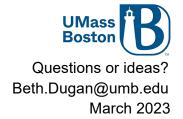
Percentage of Persons Age 60+ Years with a Flu Shot Past Year



State Average: 53.8% Source: BRFSS, 2011-2020







% 60+ Had Flu Shot in Last Year

Alphabetical Order of County		Ranked High to Low	
Albany	60.07%	Albany	60.07%
Big Horn	43.35%	Laramie	59.44%
Campbell	48.63%	Teton	58.08%
Carbon	47.30%	Sheridan	57.04%
Converse	55.55%	Hot Springs	56.99%
Crook	45.37%	Park	56.31%
Fremont	51.99%	Converse	55.55%
Goshen	53.81%	Natrona	55.51%
Hot Springs	56.99%	Goshen	53.81%
Johnson	49.53%	Platte	53.76%
Laramie	59.44%	Washakie	53.10%
Lincoln	51.39%	Fremont	51.99%
Natrona	55.51%	Lincoln	51.39%
Niobrara	45.08%	Weston	50.52%
Park	56.31%	Johnson	49.53%
Platte	53.76%	Campbell	48.63%
Sheridan	57.04%	Sweetwater	48.32%
Sublette	37.74%	Carbon	47.30%
Sweetwater	48.32%	Uinta	46.56%
Teton	58.08%	Crook	45.37%
Uinta	46.56%	Niobrara	45.08%
Washakie	53.10%	Big Horn	43.35%
Weston	50.52%	Sublette	37.74%





Questions? Beth.Dugan@umb.edu