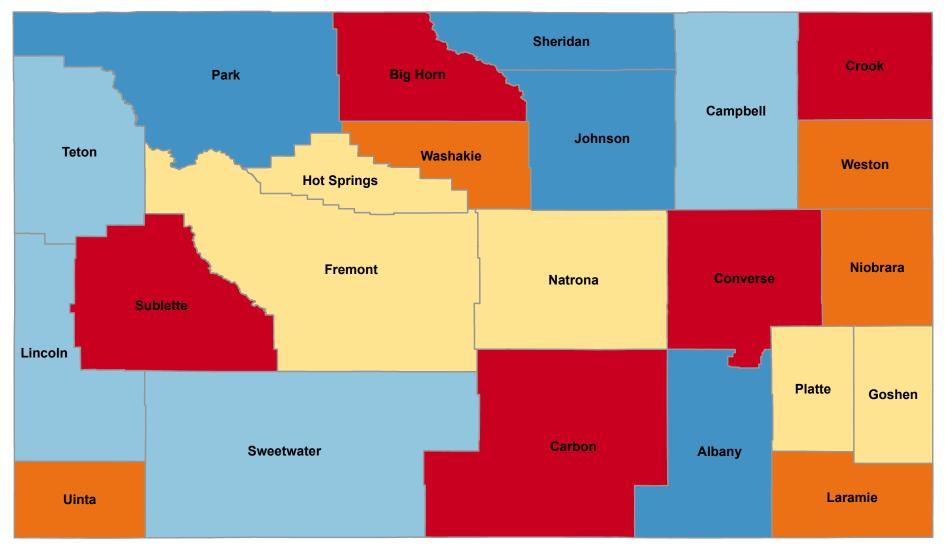
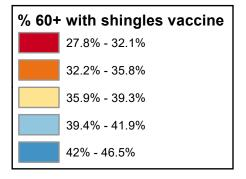
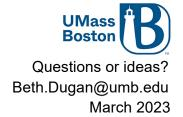
## Percentage of Persons Age 60+ Years with Shingles Vaccine



State Average: 37.9% Source: BRFSS, 2011-2020







## % 60+ Had Shingles Vaccine

Alphabetical Order of County		Ranked High to Low	
Albany	45.14%	Sheridan	46.45%
Big Horn	27.85%	Albany	45.14%
Campbell	41.92%	Park	43.03%
Carbon	32.11%	Johnson	42.78%
Converse	29.22%	Campbell	41.92%
Crook	28.31%	Lincoln	41.19%
Fremont	37.18%	Teton	40.47%
Goshen	36.58%	Sweetwater	40.16%
Hot Springs	38.66%	Platte	39.32%
Johnson	42.78%	Hot Springs	38.66%
Laramie	35.83%	Fremont	37.18%
Lincoln	41.19%	Natrona	37.01%
Natrona	37.01%	Goshen	36.58%
Niobrara	35.00%	Laramie	35.83%
Park	43.03%	Niobrara	35.00%
Platte	39.32%	Weston	34.04%
Sheridan	46.45%	Uinta	33.65%
Sublette	30.81%	Washakie	32.84%
Sweetwater	40.16%	Carbon	32.11%
Teton	40.47%	Sublette	30.81%
Uinta	33.65%	Converse	29.22%
Washakie	32.84%	Crook	28.31%
Weston	34.04%	Big Horn	27.85%





Questions? Beth.Dugan@umb.edu