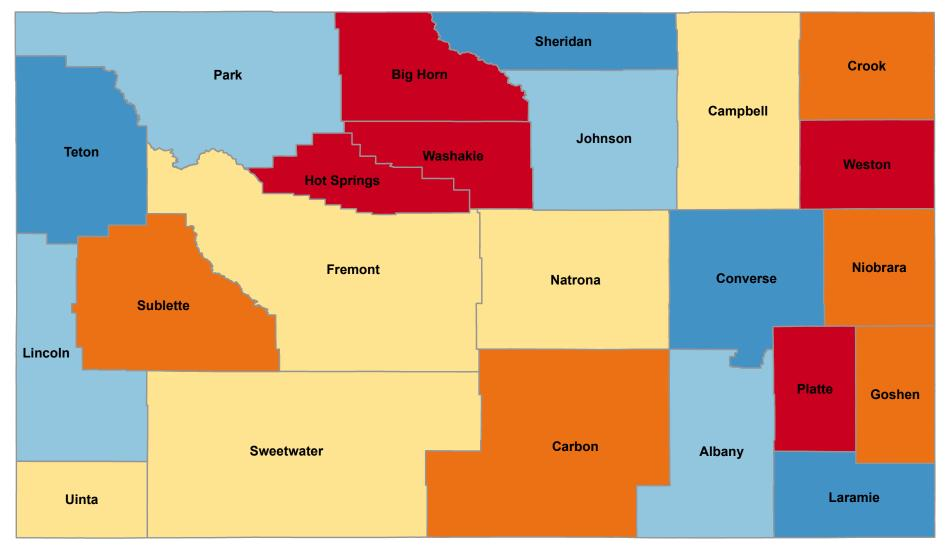
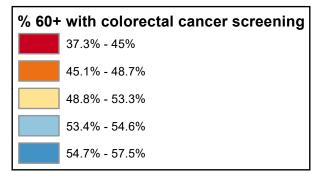
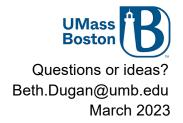
Percentage of Persons Age 60+ Years with Colorectal Cancer Screening



State Average: 51.9% Source: BRFSS, 2011-2020







% 60+ with Colorectal Cancer Screening

Alphabetical Order of County		Ranked High to Low	
Albany	54.62%	Sheridan	57.51%
Big Horn	37.31%	Teton	56.89%
Campbell	50.98%	Converse	54.82%
Carbon	48.09%	Laramie	54.62%
Converse	54.82%	Albany	54.62%
Crook	48.67%	Lincoln	54.30%
Fremont	50.20%	Park	54.20%
Goshen	47.79%	Johnson	53.67%
Hot Springs	40.68%	Natrona	53.32%
Johnson	53.67%	Sweetwater	52.65%
Laramie	54.62%	Uinta	51.73%
Lincoln	54.30%	Campbell	50.98%
Natrona	53.32%	Fremont	50.20%
Niobrara	46.36%	Crook	48.67%
Park	54.20%	Carbon	48.09%
Platte	43.81%	Sublette	48.00%
Sheridan	57.51%	Goshen	47.79%
Sublette	48.00%	Niobrara	46.36%
Sweetwater	52.65%	Weston	45.00%
Teton	56.89%	Washakie	44.97%
Uinta	51.73%	Platte	43.81%
Washakie	44.97%	Hot Springs	40.68%
Weston	45.00%	Big Horn	37.31%

Questions? Beth.Dugan@umb.edu



