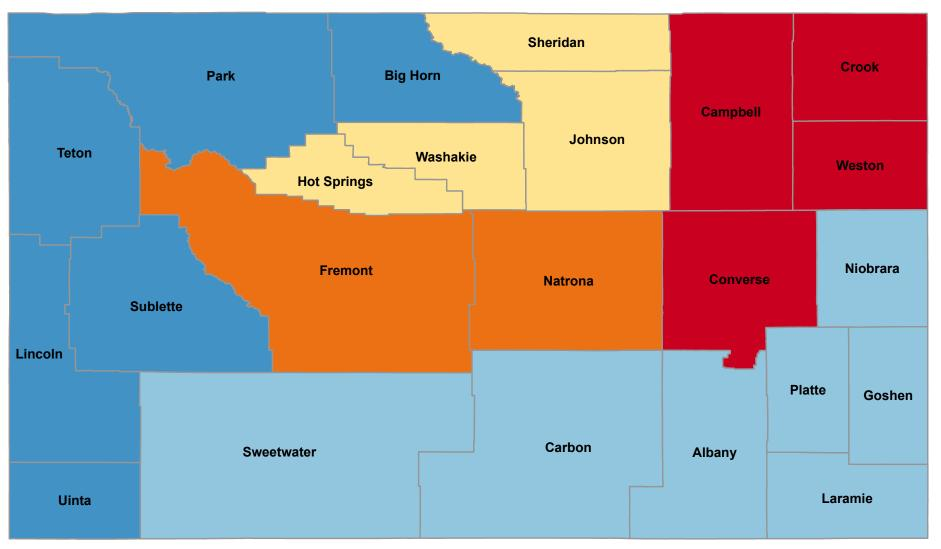
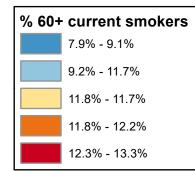
Map 69

### Percentage of Persons Age 60+ Years who are Current Smokers



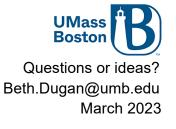
#### State Average: 11.1%



Source: BRFSS, 2011-2020



College of Agriculture, Life Sciences and Natural Resources



# % 60+ Current Smokers

# Alphabetical Order of County

### <u>Ranked High to Low</u>

Albany	10.07%
Big Horn	7.91%
Campbell	13.32%
Carbon	10.07%
Converse	13.32%
Crook	13.32%
Fremont	12.20%
Goshen	11.66%
Hot Springs	11.72%
Johnson	11.72%
Laramie	11.66%
Lincoln	9.09%
Natrona	12.20%
Niobrara	11.66%
Park	7.91%
Platte	11.66%
Sheridan	11.72%
Sublette	9.09%
Sweetwater	10.07%
Teton	7.91%
Uinta	9.09%
Washakie	11.72%
Weston	13.32%



College of Agriculture, Life Sciences and Natural Resources

Campbell	13.32%
Converse	13.32%
Crook	13.32%
Weston	13.32%
Fremont	12.20%
Natrona	12.20%
Hot Springs	11.72%
Johnson	11.72%
Sheridan	11.72%
Washakie	11.72%
Goshen	11.66%
Laramie	11.66%
Niobrara	11.66%
Platte	11.66%
Albany	10.07%
Carbon	10.07%
Sweetwater	10.07%
Lincoln	9.09%
Sublette	9.09%
Uinta	9.09%
Big Horn	7.91%
Park	7.91%
Teton	7.91%

#### Questions? Beth.Dugan@umb.edu

